




Wooden entry doors overview

Live the way you are – naturally individual





Contents

UNILUX opening up perspectives	04
All good things come in sixes: Brand advantages of UNILUX	06
The world of UNILUX wooden entry doors	09
UNILUX wooden entry doors: ExclusivLine	10
UNILUX wooden entry doors: HighLine panel doors	14
UNILUX wooden entry doors: HighLine panel doors	24
UNILUX wooden entry doors: JuniorLine	32
Design freedom in shapes and materials	38
Glass	44
Handles and handles variants	48
Advantages and technical details	58
Protection and security	62
Overview	64
The reliability of a big name – Made in Germany	66





UNILUX

One brand. One promise.

Modern wooden doors only share a name with their "ancestors". Good carpentry and appearance alone is no longer enough, because energy efficiency, safety and functionality standards have increased dramatically to meet today's customer needs.

That's why all UNILUX wooden doors are development projects that demonstrate intelligence and complex engineering.

To be able to provide access to these masterpieces to more than just a select few customers UNILUX mass-produces them. That means it's possible for us to offer these unique wood products at a price that makes top quality affordable.

UNILUX opening up perspectives.

All good things come in sixes:

The UNILUX brand advantages.

Brand advantage 1: Durability

Since we were founded, UNILUX has always used the highest-quality materials. Down to the finest detail: UNILUX wood products rely on high-quality coatings with UV blockers. The high-quality production and strict quality control guarantee that you will enjoy your UNILUX product for years.

Brand advantage 2: Freedom of design

Some things are a matter of taste. Thus, you can choose from three design lines (ExclusivLine, HighLine, JuniorLine), five fine woods (oak, spruce, pine, larch, eucalyptus grandis) as well as 189 colors and varnish wood shades (e.g. oak, mahogany, beech, walnut). Variety right from the factory.

Brand advantage 3: Energy balance

UNILUX's solid construction style not only guarantees durability, but also helps save energy. Each of our wooden entry doors also has a specially developed insulating core and thermally separated spacers between the glass panes. This results in better thermal insulation, more comfort near the glass and significantly less condensation formation in cold months. Each UNILUX entry door is glazed with at least one 40mm thick triple pane. This will further reduce heating costs.





Brand advantage 4: Security

Sometimes an entry door doesn't just have to withstand rain and stormy weather, but also unwelcome guests. That's why UNILUX makes all the locking parts of steel. In addition, each of our wooden entry doors already has a continuous striker plate in the standard version.


Brand advantage 5: Service

UNILUX works exclusively with our own qualified retailers. You can find them anywhere in Germany, right on site with their own local showrooms. Your regional UNILUX retailer will offer you detailed advice and assist you with your plans. They will also ensure prompt, correct installation, and will be available at any time if you have any service-related needs.

Brand advantage 6: Brand quality

At UNILUX, there has always been one fast rule: Only products of uncompromising quality leave the factory. This made our company a recognized quality leader over the decades. Anyone who pays heed to the UNILUX logo can be certain of always receiving a "Made in Germany"-branded product.





Each one a masterpiece

The world of UNILUX wooden entry doors.

Wood gives a feeling of wellbeing. A unique material that outlasts all fashions and has always inspired carpenters and cabinetmakers to craftsmanship. Us, too.

ExclusivLine: For the highest demands

No compromises! That's your motto. Because it is your dream house. Modern architecture meets the highest design standards. The matching door: ExclusivLine.

HighLine panel doors: The showpieces

We have developed this model series with great attention to detail. The combination of high-quality materials and refined engineering is your guarantee for a door that will demonstrate its quality every day.

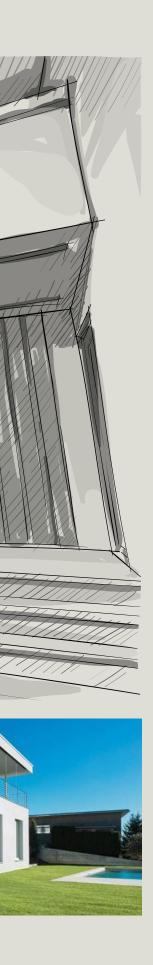
<u>HighLine frame doors:</u> The classics

Our High Line frame doors are the epitome of a timeless design language. Designs that survive every trend and will continue to emit a perfect picture.

JuniorLine: The little big things

Small in price, big in performance – that's the idea behind the models in the JuniorLine. Door after door, they show that brand quality can be affordable.





UNILUX ExclusivLine entry doors

Style-defining. Future-looking. Unique.

Wood does not have to be rustic. The UNILUX ExclusivLine effectively demonstrates how a traditional material forms the basis for groundbreaking design. In style, it consistently goes its own way. It is oriented towards the pioneers of the avantgarde, creating an entrance that is a work of art.

If your entry door is the entrance to state-of-the-art architecture, then the ExclusivLine models are the perfect choice. You set the creative accent your dream home deserves.

Design in perfection - ExclusivLine





- Oak knotty
- Vertical fiber course
- Applications in lacquered metal
- Clear glass
- Handle 7002 stainless steel



Type 2402

- Concrete look
- Pilaster strips in stainless steel
- Handle 7041 stainless steel

Type 2400

- Oak old wood
- Vertical fiber course with pilasterstrips in stainless steel
- Handle 7041 stainless steel

Free choice:

What you see on every entry door photo is always just ONE design variation. In fact, there are countless design options. Depending on the model, you can choose between different types of wood, grooves, pilaster strips, RAL colors and much more. This is how a UNILUX door model turns into your own personal dream entry door.



- Pine, vertical fiber course
- RAL 7016 and 7040
- Pilaster strips in stainless steel
- Clear glass
- Handle 7090 stainless steel



Type 2405

- Spruce, vertical fiber course
- Applications in slate look and pilaster
- Clear glass
- Handle 7090 stainless steel



Type 2404

- Oak, vertical fiber course
- Pilaster strips in stainless steel
- Clear glass
- Handle 7041 stainless steel



Type 2406

- Oak, vertical fiber course
- Applications in slate look and pilaster strips
- Design glass
- Handle 7041 stainless steel

Classic, of course:

Applications of slate slabs from the prehistoric times give your entry door a particularly individual touch.

Slate




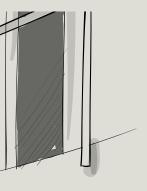
Classic, modern:

Without concrete, architecture would have been inconceivable since Bauhaus movement. This application underlines modern architecture congenially.

Concrete gray & anthracite











UNILUX HighLine panel doors

Timeless. Balanced. Personal.

For a planner a house door may only represent a functional connection between inside and outside. But it's actually a lot more. It's the business card for your house. The visible access to your individual, unique home. That's why it should reflect your individuality, too, and show the world outside who you are.

HighLine panel doors are a virtuoso when playing with geometric forms. Because this style blends aesthetics with dynamics, it gives timeless architecture a powerful individual note.

Set accents – HighLine panel doors





- Oak
- Horizontal fiber course
- Pilaster strips in stainless steel
- Handle 7101 stainless steel



Type 2106

- Varnished pine
- Vertical fiber course
- Pilaster strips in stainless steel
- Handle 7090 stainless steel

Type 2103

- Oak
- Vertical fiber course
- Pilaster strips in stainless steel
- Handle 7090 stainless steel



That little extra:

Horizontal pilaster strips are a design element that add extra structure and elegance to the entry door (see Models 2103, 2104 and 2106).

Pilaster strips





- Spruce
- Vertical fiber course with fillets
- Design glass
- Handle 7090 stainless steel



Type 2109

- Varnished pine
- Horizontal fiber course with fillets
- Design glass
- Handle 7093 stainless steel

Type 2107

- Larch
- Vertical fiber course with fillets
- Design glass
- Handle 7090 stainless steel



Strong in every thickness:

Choose between 2 frame depths (78 and 90 mm) and 3 sash thicknesses (78, 90 and 100 mm). Five strong connections that can withstand a lot.









- Oak
- Vertical fiber course
- Ornamental grooves
- Design glass
- Handle 7093 stainless steel



Type 2111

- Pine
- Horizontal fiber course
- Applications made of metal
- Clear glass
- Handle 7041 stainless steel

Type 2114

- Spruce
- Horizontal fiber course
- Applications made of metal and pilaster strips in stainless steel
- Design glass
- Handle 7093 stainless steel



Our tip for you:

Pretty and practical. A stainless steel kick plate doesn't just look great – it also protects your door.

Stainless steel base






- Larch
- Vertical fiber course
- Design glass
- Handle 7003 stainless steel



Type 2116

- Spruce
- Vertical fiber course
- Applications made of metal and stainless steel
- Ornamental grooves
- Design glass
- Handle 7003 stainless steel

- Pine
- Horizontal fiber course
- Applications made of stainless steel
- Clear glass
- Handle 7041 stainless steel



Type 2115 Larch



- Traffic white (RAL)
- Handle 7010 stainless steel



Type 2105

- Lower panel and frame
 Silk gray (RAL)
- Top panel pearl white (RAL)
- Clear glass
- Handle 7012 stainless steel



Type 2127

- Pine green (RAL)
- Clear glass
- Handle 7001 polished brass



Type 2112

- Blue gray (RAL)
- Clear glass
- Handle 7043 stainless steel



- Traffic red (RAL)
- Pave white matt glass
- Handle 7017 stainless steel
- Stainless steel base (surcharge)





01 Type 2112

Basalt gray color

[02 Type 2105

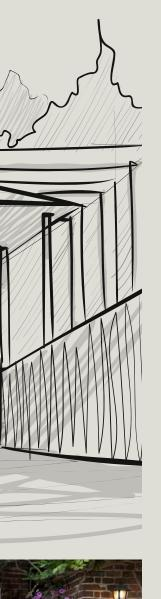
Anthracite gray color

[03 Type 2102

Anthracite gray color

03





UNILUX HighLine frame doors

Original. Classic. Everlasting.

There are forms and colors that leave any fashion far behind.

Designs that have lasted for decades or even centuries and will continue to do so in the future.

HighLine frame doors stand for a style that fits into the overall picture true to the original. It's a natural for renovations of older houses and for traditionally oriented architecture.

As beautiful as ever - HighLine frame doors





- Purple red (RAL)
- Clear glass
- Handle 7002 stainless steel



Type 2206

- Vermilion (RAL)
- Design glass
- Handle 7011 stainless steel

Type 2218

- Jatoba wood tone
- Masterligne glass
- Handle 7003 stainless steel



Massive appreciation:

Indestructible wood, tailored for perfect fit. A solid wood top layer is the icing on your high-quality UNILUX entry door.

High quality solid wood



- Pine
- Clear glass
- Handle 7002 stainless steel



Type 2201

- Pine
- Clear glass
- Handle 7002 stainless steel



Our tip for you:

Selecting a striking handle provides the design of your dream door with its visual completion.

Handle





- Concrete gray (RAL)
- Uadi white glass
- Handle 5000 polished brass



Type 2213

- Platinum gray (RAL)
- Clear glass
- Handle 5000 polished brass

Type 2210

- Walnut wood tone
- Baroque white glass
- Handle 5000 polished brass



Incidence of light:

You can determine light, transparency and atmosphere from a large selection of ornamentat glass patterns.

Obscure glass





- Moss green (RAL)
- Ice flower glass
- Handle 5004 polished brass

- Fir green (RAL)
- Clear glass
- Handle 7011 stainless steel



Type 2304 Moss green (RAL) color





- Wine red (RAL)
- Clear glass
- Handle 7001 polished brass



Type 2230

- Light gray (RAL)
- Baroque white glass
- Handle 7001 polished brass

Type 2227

- Black blue (RAL)
- Design glass
- Handle 7000 polished brass



Our tip for you:

Provide exciting accents, for example using special glass – nothing sets a house door apart like its glass.

Glass



- Slate gray (RAL)
- Clear glass
- Handle 6002 polished brass







- Traffic white (RAL)
- Clear glass
- Handle 5004 polished brass

Type 2303

- Wine red (RAL)
- Design glass
- Handle 5004 polished brass



Our tip for you:

Make it difficult for burglars. With the RC2-tested doors, you and your family can gain extra security.

RC2 test






- Iron gray (RAL)
- Silvit white glass
- Handle 5000 polished brass





- Moss green (RAL)
- Baroque white glass
- Handle 5000 polished brass
- without glass strips outside





UNILUX JuniorLine entry doors

Attractive. Cute. Great price.

Confident performance, modest pricing. Like its two brothers ExclusivLine and HighLine, the JuniorLine is made of high-quality wood. It's attractive for its familiar quality, mature technology and fresh design. You have a choice of four different handles, four different glass styles and all colors.

With the JuniorLine you get an original UNILUX entry door at a very cost-effective price you won't need to compromise.

Brand quality that doesn't cost the world - JuniorLine





- Iron gray (RAL)
- Master carré glass
- Handle 7002 stainless steel



Type 2016

- Cobalt blue (RAL)
- Clear glass
- Handle 7002 stainless steel

- Red brown (RAL)
- Handle 7010 stainless steel



Type 2011Pearl beige (RAL) color



- Ruby red (RAL)
- Master carré glass
- Handle 7002 stainless steel



Type 2015 Iron gray (RAL) color



- Beige (RAL)
- Clear glass
- Handle 7002 stainless steel



- Traffic white (RAL)
- Master carré glass
- Handle 7012 stainless steel



13 G



03

01 Type 2015

Iron gray color

02 Type 2011

Anthracite gray color

03 Type 2023

Traffic white color





Just like you

Your dream door from UNILUX.

UNILUX doesn't make you go by the book. Every entry door is a unique production in which you determine not only the model, size, wood, and color, but also all the details.

Special light cut-outs, optional sidelights and transoms allow you to set individual accents. Even the selection of the glass and the handle expresses your entirely personal, unique taste.

Thanks to this wide variety of options every UNILUX door has individuality built in at the factory.

Design freedom in shapes and materials.

Seated as though it were cast there

How large should a house door be? On which side must it open? Is one leaf better or two? And how much daylight should the door let in? These are questions that everybody will answer differently.

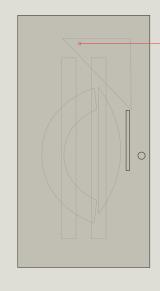
That is why you not only get our mass-produced UNILUX house doors in your personal length and width preferences, but also in the fittings of your choice. For example, with one or two flanking sidelights and transoms. Elements that highlight your door and set additional design accents.



Let there be light

Entrances don't have to be pitch-dark. With light cut-outs in your house door, glazed sidelights and transoms let brightness into your hallway even without lamps.

That makes your entry more livable. Light, homedelivered by nature.



Light cut-outs

Rectangle or triangle? Symmetric panels or sweeping curves? With the light cut-outs, too, you have all the options you're used to getting from UNILUX.

Variety for more individuality.










More than bright

Not all glass is the same. Think for a moment how versatile this familiar material can be. From simple ornamental glasses to striking designer glasses.



A handle on design

Curled brass or straightforward stainless steel? Historical classic or minimalistic modern? Every UNILUX handle isn't just a rock-solid piece of workmanship, it's also a visual gem expressing your taste and your style.



Base

For many models you can get an optional robust stainless steel guard.



Freedom of design in terms of material and color.



Life is colorful

Every UNILUX door matches your house not only in terms of architecture, but also color. The selection of colors and color variants leaves nothing to be desired.

Ask your UNILUX retailer for color fans. That gives you confidence that your favorite red (or favorite gray, or favorite blue etc.) will work on your house door.

And you can select from 15 semitransparent glazes and about 200 covering RAL color paints. For the wood itself you can choose between the robust species of oak, pine, larch an eukalyptus grandis.

This fits your entry door harmoniously into the architecture of your house.



Eucalyptus Grandis



Wood patterns
































Choose from the following wood species: Oak, Pine, Larch,
Eucalyptus Grandis and Spruce along with 20 glazing tones. Your
UNILUX specialist dealer will be pleased to advise you on which
glaze colors can be used on the respective types of wood.





Glass-clear style

Glass and glass variants.

Glass is a special material that lends every door its particular individual tone. We offer entry door glass that could hardly come in more variety – and we have individual design suggestions for every door. This permits you to express your personal style even when selecting the glass.

UNILUX glasses are attractive because they let natural light in while still leaving the view of strangers outside. Each of our ornamental and design glasses is proof that beauty and functionality aren't mutually exclusive.

UNILUX - glass can be so unique





<u>Chinchilla</u>

Pave Matt white

<u>Punto white</u>




Satinato

<u>Uadi white</u>



Cathedral big poundet





A handle on aesthetics

Handles and handle variants.

A door handle has to be tough – not everyone puts on their silk gloves to handle it. That's why robustness is the basic requirement for a good handle. But not only material resistance is important to us, but also the visual.

A UNILUX door handle looks inviting at all times. It complements the architecture and is the dot on the I of a representative door.

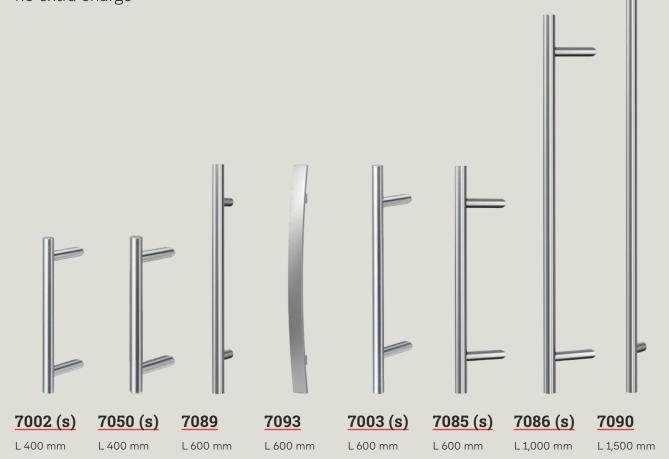
Good feeling in the hand, attractive appearance – door handles from UNILUX



UNILUX handle product range for exterior and side entrance doors.

Standard equipment

These handles are available at no extra charge





Outer escutcheons

Optionally, equip your door with a drilled round escutcheon or an attached escutcheon. For this you have these different designs as default.











3000 stainless steel matt

3002* bronze Old German

3003* brass polished

3005* stainless steel matt

3007* Alu silver











3008*

brass polished matt

3011* stainless steel

3012* stainless steel matt

3013 stainless steel matt

3015 stainless steel matt

Interior handle

The standard equipment (S) includes a door leaver on the inside that you can choose from 20 different designs*. For more individuality the handle package + offers additional colors.





















2005 O



2007 🔾

2000 🔾 stainless steel

matt, +

2001 🔾 stainless steel matt, S

2002 🔾 stainless steel

matt, S

stainless steel matt, S

2003 ()

stainless steel matt, +

stainless steel matt, S















2014

2015 O stainless steel brass matt, S polished, +



brass

2203* O 2200 Alu silver, S polished, S



2204 brass polished, + **2300*** \square

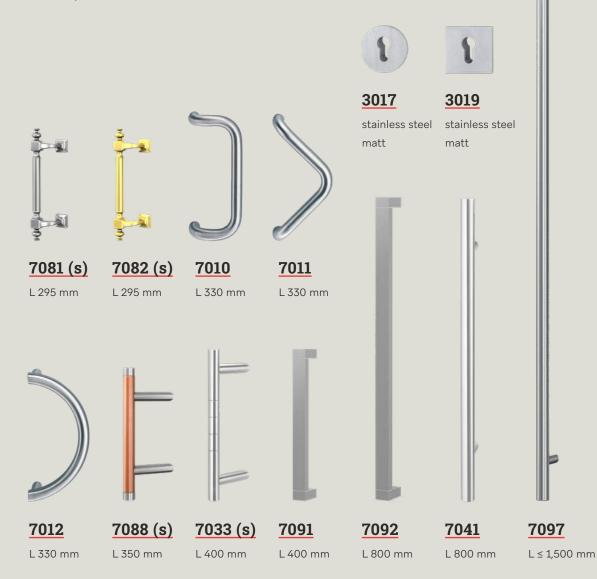
matt, +

2301* stainless steel stainless steel matt, +

Handle package +

The package for handy accents

This handle package provides you with a diverse selection of outer handles in three stages. You can choose between short handles, long handles and handles with a special feel. Of course, you will also find the matching outer escutcheons and the range of internal presses at UNILUX.



Components of handle package +

With this package, you have the choice between different outer handles and escutcheon as well as internal presses in numerous designs.







4006*
Alu steel
colored

4007*

4008*











4009*
Alu white

5003* Alu bronze

<u>5004</u>*

brass polished







5300* Alu silber

5301* burnished brass

6000

stainless steel matt

<u>6001</u>

stainless steel matt



Handle package ++

Slim look and special feel


With the three handle packages you determine the optical effect of your entry door.

While the Package + contains modern and classic, functional handles, the Package ++
offers selected long handles over almost the entire door height as a design element,
supplemented by selected short handles.

Components of handle package ++

Can it be even more valuable? With this package you can choose from numerous outer and interior handles, which convince in form and function.






Handle package +++

Package +++ fulfills your desire for an unique entry door experience through various applications and the highest quality materials. No matter which package you choose: Already at the first touch of the handle you feel the value and stability.

Components of handle package +++

A dream. You can expect perfectly shaped outer handles, which give your door a unique feel and value..









Advantages and technical details

Equipment in focus.

It's easy to talk about quality. But what does it actually mean? The following photos give you an idea of what is behind the style-defining UNILUX designs - namely solid workmanship.

The cross-sections and macro shots also make the interior of our entry doors transparent. This way, for example, you can recognize the difference between different frame installation depths or between a solid wood top layer and a plywood top layer.

Your UNILUX dealer would be happy to show you more details – after all, he is our partner when it comes to quality.

Advantages and technical details

The details make the difference.







Variable door thicknesses

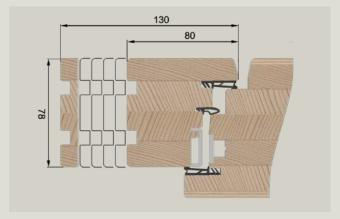
Two frame installation depths (78 and 90 mm) with three sash thicknesses (78, 90 and 100 mm) allow for five different combinations, one of which is flush on the outside.

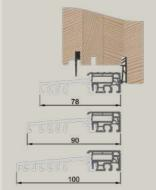
Glass stops

It pays to pay attention to details. Thanks to the type of glass strips integration - rustic rebated, diagonally rebated or straight flush-mounted - you can influence the visual effect (options available for almost all doors).

Optional solid wood top layer

Using this top layer, you can upgrade your entry door (in comparison: plywood on the left, solid wood on the right).





Variable frame thicknesses

You can choose between 80 and 130 mm (in 10 mm increments) at the side and top.

Threshold 78, 90, 100, edged

You can choose the threshold according to the sash thickness (78, 90 or 100 mm).



Modern fingerprint scanner

For more demanding systems, we offer the option of an electronic self closing device which opens your door electronically via remote control or fingerprint.



Solid wood insert in the glass rebate

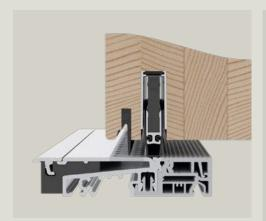
Concealed nailing of the glass stops is possible on all panel doors - this benefits the overall visual impression.

3 gaskets

All good things ... Three seals (stop, middle, overlap) make your entry door bulkhead tight.

Concealed or accented hinges

In many constructions (up to 150 kg), the stainless steel hinge can be concealed. Or you can emphasize it by setting accents with one of 3 paint colors.



Drop-down seal

No whistling here! Thanks to the lowering seal, there is not even breeze between the door and the floor.

Further details at a glance:

- [01 Wet glazing inside and outside for a better color matching with the wood
- 02 Enlargement profiles of 25 and 50 mm
- 03 RC2-tested

Protection and security

Not popular with burglars.

Burglars are under time pressure. The more obstacles you can put in their way, the quicker they'll give up. That's why at UNILUX we don't just think about design and comfort, but also about security systems and locks. And these – as we demonstrate in the serious approach we take every day – aren't something you should save on.

Good to know: Even in their standard version,
UNILUX house doors have effective security
mechanisms. We also offer add-ons that take these
already-high mass-produced security standards and
reinforce them even more.

This is UNILUX's contribution to making sure that unwelcome guests don't even get in the door.











Massive door frame with continuous one-piece striker plate

When it comes to security, a lot actually helps a lot. The more massive a door is, the more resistance it has against an attacker. With thicknesses of up to 79 millimeters, our doors provide robust natural protection against burglar.

All our models includes for a continuous onepiece striker plate. In practice this means: Since the locking generally engages firmly into that striker plate, the potential criminal has to break the entire bar out of the decorative frame – and that's a massive amount of extra work. This obstacle significantly raises the bar for burglars.

Safety glass

Thanks to a specially developed highly crack-resistant polycarbonate film, the optional safety glass stays inside the sash even when it gets heavily hit – good for you, bad for potential break-ins. By the way, the impact-resistant P2A safety glass from UNILUX has been certified by the German National Authority on Fire Arms and Ammunition.

Door catch

More effective and elegant than door chains. The optional door catch provides additional locking from inside and also acts as a stop when the door is only opened a crack. In case of an undesired visitor, it therefore makes it impossible to get a foot between the door and the frame.

ExclusivLine entry doors



Page 12 Type 2400



Page 12 Type 2401



Page 12 Type 2402



Page 13 Type 2403



Page 13 Type 2404



Page 13 Type 2405



Page 13 Type 2406

HighLine panel doors



Page 16 Type 2103



Page 16 Type 2104



Page 16 Type 2106



Page 17 Type 2107



Page 17 Type 2108



Page 17 Type 2109



Page 18 Type 2110



Page 18 Type 2111



Page 19 Type 2113



Page 18 Type 2114



Page 19 Type 2115



Page 19 Type 2116



Page 20 Type 2127





Page 20 Type 2128



Page 20

Type 2102



Page 20

Type 2105



Page 20 Type 2112

HighLine frame doors



Page 24Type 2218



Page 24Type 2206



Page 24Type 2224



Page 25Type 2200



Page 25Type 2201



Page 26Type 2210



Page 26

Type 2212



Page 26
Type 2213



Page 27
Type 2304



Page 27
Type 2222



Page 28Type 2227



Page 28Type 2228



Page 28

Type 2230



Page 29

Type 2302



Page 30

Type 2303



Page 30

Type 2226



Page 31

Type 2208



Page 31

Type 2209

JuniorLine entry doors



Page 34Type 2011



Page 34

Type 2015



Page 34Type 2016



Page 35Type 2018



Page 36

Type 2022



Page 36

Type 2023

The reliability of a big name



UNILUX ensures award-winning long-term progress – by selecting the right partners and raw-material suppliers, and by being a member of leading institutions and associations:













UNILUX products meet international test and safety standards:











Company info

Publisher

UNILUX GmbH 54528 Salmtal / Germany Phone +49 6578 189-0 Fax +49 6578 188-0

info@unilux.de www.unilux.de

Notes

The content of this catalogue is not legally binding and may be subject to technical changes as part of further developments or errors in the text, images or descriptions. We only allow images and text material – including excerpts – to be used upon request, and with our express written consent.

The image material used is for illustrative purposes. Differences in colour are unfortunately unavoidable due to printing. The sample illustrations are not to scale.

© 2023, UNILUX GmbH. All rights reserved.



UNILUX headquarters, Salmtal

Contact:

Phone: +49 (0) 6578 189-0

E-Mail: info@unilux.de

Further information on products can

be found at: www.unilux.de

